

## SCIENCE SPOTLIGHT™

# ASSOCIATION BETWEEN INTEGRASE STRAND TRANSFER INHIBITORS AND CARDIOVASCULAR DISEASE

Bastian Neesgaard on behalf of the RESPOND study group

CHIP, Dept. of Infectious Diseases Section 2100, Rigshospitalet, Copenhagen, Denmark

Disclosure:

Nothing to disclose





## Introduction:



## **Background:**

- Associations between cardiovascular disease (CVD) and use of older antiretroviral drugs are well described,[1] as either of:
  - Gradual increased risk with longer cumulative exposure (i.e. certain protease inhibitors). [2-4]
  - o Rapid and maintained increased risk, reversible upon discontinuation (i.e. abacavir). [5-7]
- There are limited data on potential associations between longer-term exposure to integrase strand transfer inhibitors (INSTIs) and CVD.

## **Study objectives:**

 To assess if exposure to INSTIs\* (raltegravir [RAL], elvitegravir [EVG/c] and dolutegravir [DTG]), is associated with an increased incidence of CVD.

#### References:

1: F. Islam et al. HIV medicine 2012; 2:N. Friis-Moller et al. NEJM, 2004; 3: N. Friis-Moller et al. NEJM, 2007; 4: L. Ryom et al. Lancet HIV, 2018; 5: C. Sabin et al. Lancet, 2008; 6: J. Lundgren et al. AIDS, 2008; 7: S. Worm et al. J Infect Dis, 2010.





## Methods:



#### **Inclusion:**

• INSTI naïve RESPOND participants [1-2] aged ≥18 years, followed from latest of cohort enrolment or 1st of January 2012 (baseline).

## **Outcomes:**

 CVD - composite endpoint consisting of rigorously defined myocardial infarction (MI), strokes, and invasive cardiovascular procedures (ICP)

## **Statistical analysis:**

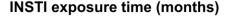
- Individuals were followed from baseline to the earliest of first CVD event, last follow-up or 1<sup>st</sup> of october 2018.
- Exposure to INSTIs was calculated following the methodology developed in D:A:D study. [3]
- Negative binomial regression models, adjusted for common CVD risk factors, HIV characteristics and ARVs previously associated with CVD - factors potentially associated with INSTI use and CVD were fixed at baseline.
- Logistic regression examined odds of starting an INSTI by D:A:D 5-year CVD risk score.



## Results:



- A total of 21,267 participants were included; 9,782 (46%) exposed to an INSTI during follow-up.
   (6372 to DTG, 2385 to EVG/c and 2147 to RAL)
- Overall, 75.5% were white, 73.3% male, 48.9% of Western European origin and 41.2% MSM.
- During a median of 6.3 years of follow-up (IQR 3.5-6.7; 106,870 PYFU); 517 CVD events (IR 4.9/1000 PYFU [CI 95%, 4.5-5.3]) of which, 210 MIs, 162 strokes and 145 ICPs.
- Individuals experiencing CVD were older (median, [IQR]: 53.7 [48.5-61.9] vs. 44.5 [36.2-51.5] years),
   and a larger proportion had classic risk factors for CVD at baseline, than those without.
  - Greater proportion with a high/very high 5-year estimated D:A:D CVD risk score in the group that experienced CVD (46% vs 12%, P<0.001).</li>
- Odds ratio\* [95%CI] of initiation INSTI by 5-year estimated D:A:D CVD risk, when compared to all compared to low risk (<1%):</li>
  - Moderate risk (1 <5%): 1.11 [1.00-1.21], high risk (5 <10%): 1.19 [1.05-1.35], very high risk (>10%): 1.05 [0.89-1.25].



# Results:

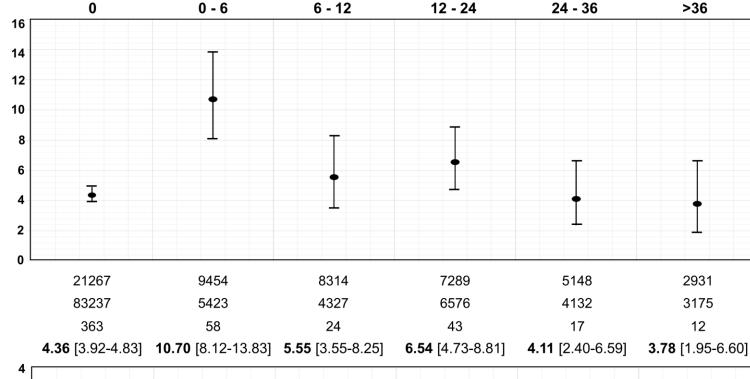
## Figure A:

Crude incidence rates of CVD stratified by INSTI exposure

> Persons at risk (n) **PYFU** Events (n)

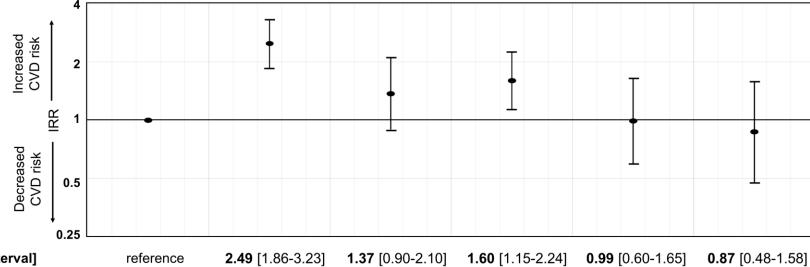
IR [95% Confidence interval]

R/1000 PYFU



## Figure B:

Adjusted IR ratios of CVD stratified by INSTI exposure



IRR [95% Confidence interval]



# **Limitations & Conclusion:**



## **Limitations**:

- Due to the observational nature of the study, we cannot exclude the potential for channeling bias or residual confounding.
- Focus on INSTI class rather than individual drugs, and unable to specifically assess ART-naïve individuals due to limited statistical power.

## **Conclusion**:

- The INSTIs examined were associated with a 2.5 times greater incidence of CVD in the first 6
  months of exposure when compared to no INSTI exposure, after accounting for known CVD risk
  factors, and across a wide range of sensitivity analyses.
- These findings call for further investigations in mechanistic studies and other large populations of people living with HIV seen in routine clinical care.

#### Writing group:

B. Neesgaard\*, L. Greenberg, L. Rasmussen, H. Günthard, K. Grabmeier-Pfistershammer, S. De Wit, F Wit, A. Castagna, C. Mussini, C. Pradier, A. Sönnerborg, A. Volny Anne, C. Smith, A. Carr, A. Pelchen-Matthews, L. Bansi-Matharu, H. Garges, F. Rogatto, J. Lundgren, L. Peters, C. Necsoi, P. Reiss, C. Muccini, M. Menozzi, J.Miro, G. Wandeler, R. Zangerle, A. Mocroft and L. Ryom.

#### Acknowledgements:

The RESPOND study group (https://chip.dk/Research/Studies/RESPOND/Study-group)